Table of Contents

Zone in the Admin Item Settings of the custom level	1
1. How to configure a custom level with access to specific zones?	1
Dash board, Monitoring and Zone menu for the custom level admin have different views from full administrators.	2
3. How does affect the existing custom level admins' privilege with zones when I upgrade from	
the old version to BioStar 2.8.3 or higher?	4

Zone in the Admin Item Settings of the custom level

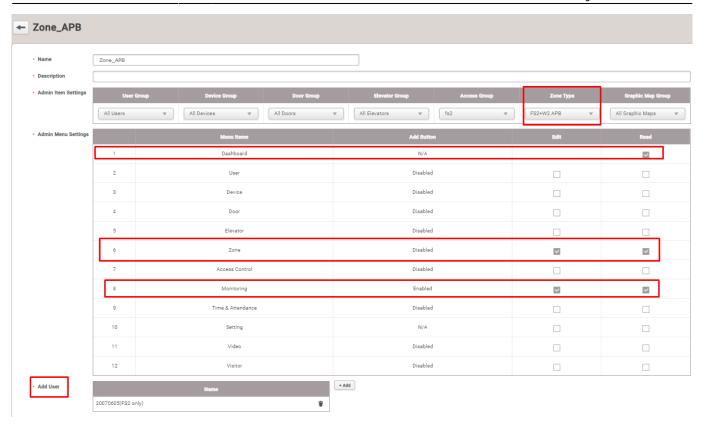
BioStar 2 can set up administrators(operators) with various privileges according to each door, device etc.

With the improved custom level setting, you can provide administrator authority for individual zones too.

- To use this feature, you should check BioStar 2 software version.
- BioStar 2 Version: V2.8.3 or later

1. How to configure a custom level with access to specific zones?

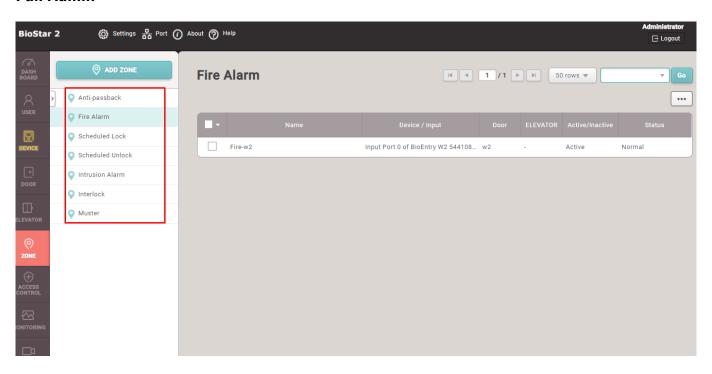
- Setting>Account>Add Custom Level
- Select accessible zones
- Select menu (Zone, Monitoring, etc)
- Add users



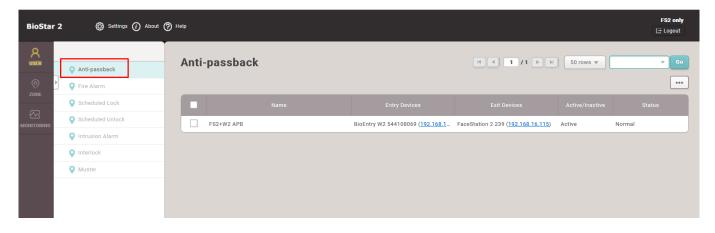
2. Dash board, Monitoring and Zone menu for the custom level admin have different views from full administrators.

• Zone menu

Full Admin

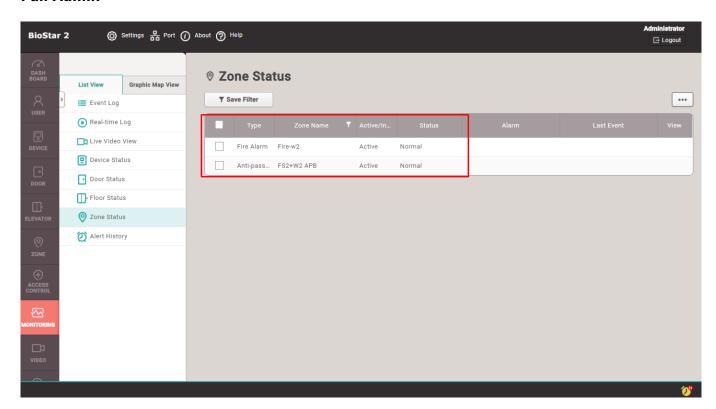


Custom level Admin

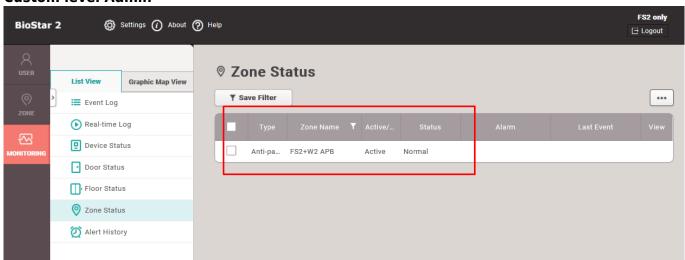


• Monitoring

Full Admin



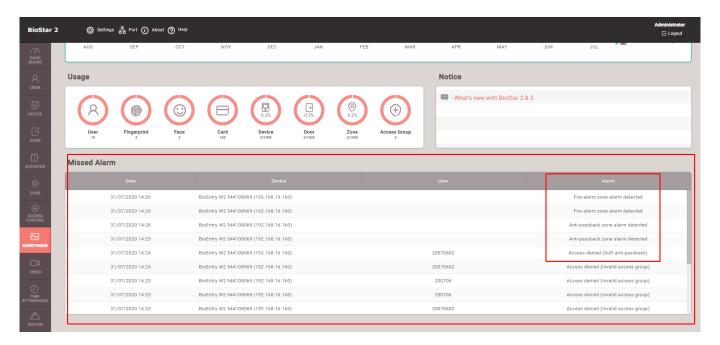
Custom level Admin



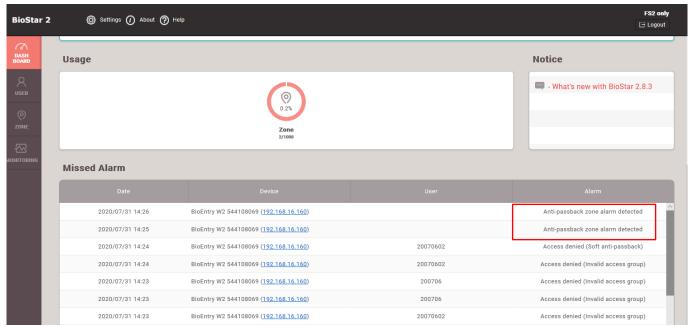
⁻ https://kb.supremainc.com/knowledge/

Dashboard

Full Admin



Custom level Admin



3. How does affect the existing custom level admins' privilege with zones when I upgrade from the old version to BioStar 2.8.3 or higher?

The existing custom level admins would have the admin setting item for 'All zones' to avoid any confusion or problems.

⁻ https://kb.supremainc.com/knowledge/



From:

https://kb.supremainc.com/knowledge/ -

Permanent link: https://kb.supremainc.com/knowledge/doku.php?id=en:zone_in_the_admin_item_settings_of_the_custom_level&rev=1596498495

Last update: 2020/08/04 08:48